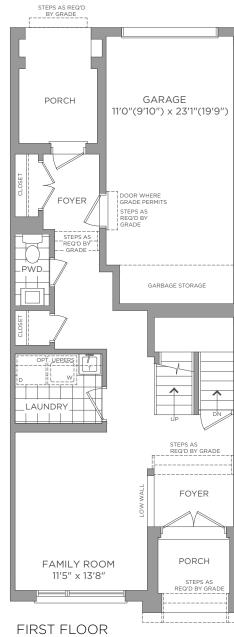
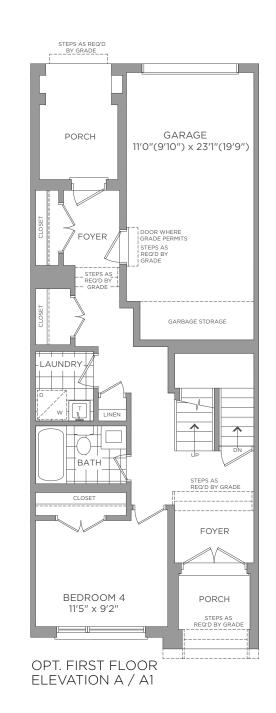
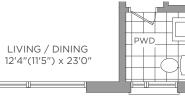


ELEVATION A

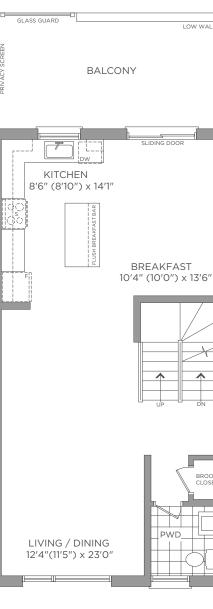


ELEVATION A / A1





SECOND FLOOR ELEVATION A1



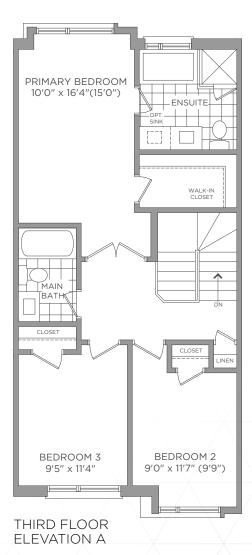
SECOND FLOOR ELEVATION A



Dimensions, materials, specifications, structural elements and floorplans are subject to change without notice. Actual usable floor space may vary from the stated floor area. Layout shown may be the reverse of the unit purchased. Exterior elevation and site plan are subject to approval by applicable authorities and the purchaser agrees to accept any change. The size and location of window, mullions, exterior doors, furnaces, HVAC Units, patios and/or balconies are subject to change and may vary depending on unit location within the project. All illustrations are artist's concept only. E. & O. E., March 2024

## 2,163 SQ.FT.

## CITY TOWN ASHWOOD



## THIRD FLOOR ELEVATION A1



